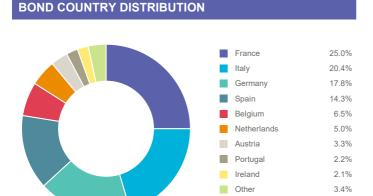


Euro Govt Bond Fund

Information is correct at 31 January 2023

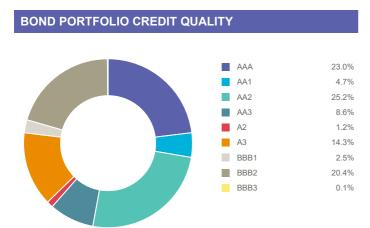
FUND FACTS To broadly follow the long-term changes in annuity prices due to interest rates. Investment Style Indexed Size 61.2 million RISK LEVEL 1 2 3 4 5 6 7 LOW RISK MEDIUM RISK HIGH RISK



FUND DESCRIPTION

The Euro Government Bond Fund is a passively managed fund, which invests entirely in medium-dated Eurozone securities. These securities are effectively loans to governments with repayment dates of five years or more. The fund's objective is to match the Merrill Lynch EMU Government Index, a 5 year index. The objective is to eliminate manager selection risk, which is the risk of being with an investment manager who under performs. This fund should broadly follow the long-term changes in annuity prices due to interest rates i.e. if long-term interest rates fall, the value of this fund will increase to roughly compensate for the rise in annuity prices. Long-term interest rates are just one of the main factors that determine the cost of an annuity. However, there will be times when the fund will not track annuity prices closely and no guarantee can be given in relation to such movements. This is a medium risk fund which can have some level of volatility. The potential return from the fund will also be medium. It is suitable for investors who are close to retirement and want to buy a pension or have some appetite for risk. Investors may potentially experience material falls in the capital value of this fund. When yields on government bonds decrease, the market value of the same bonds rise. Likewise, when yields on government bonds increase, the market value of the same bonds fall. The value of the bonds held within this Fund will act in same manner.

Warning: If you invest in this product you may lose some or all of the money you invest.



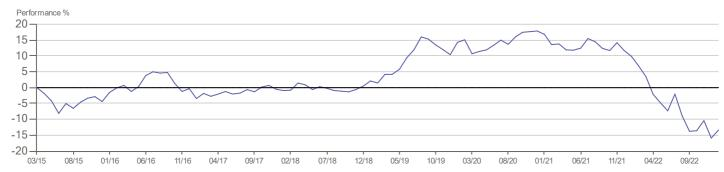
The assets in this fund may be used for the purposes of securities lending in order to earn an additional return for the fund. While securities lending increases the level of risk within the fund it also provides an opportunity to increase the investment return.

CALENDAR YEAR RETURN											
	2017	2018	2019	2020	2021	2022	YTD				
Fund	-0.20%	1.01%	9.85%	6.79%	-5.26%	-24.71%	2.97%				
Benchmark	0.32%	1.61%	10.40%	7.37%	-4.71%	-24.38%	3.05%				

PERFORMANCE AS AT 31/01/2023

	1 Month	3 Month	1 Year	3 Year p.a.	5 Year p.a.	Since Launch p.a.
Fund	2.97%	0.23%	-21.20%	-8.83%	-2.66%	-1.81%
Benchmark	3.05%	0.39%	-20.86%	-8.36%	-2.13%	-1.28%

CUMULATIVE PERFORMANCE



Fund returns are quoted before taxes and after a standard annual management charge of 0.55%. Annual fund management charges are calculated and deducted based on the offer price of the fund. The unit price and value of the fund are always quoted after an allowance has been made for the fund management charge. There is no Bid/Offer spread.

Launch Date (for the series used in the above performance illustration) = 26 Mar 2015; YTD = year to date; p.a. = per annum Source: Irish Life Investment Managers

Benchmark: The standard against which the performance of the fund is measured. It typically includes market indices or weighted combinations of these as appropriate.

Warning: Past performance is not a reliable guide to future performance.

Warning: The value of your investment may go down as well as up.

Irish Life Investment Managers are recognised internationally for their expertise, innovation and track record:

-EXCELLENCE IN DC AWARDS Irish Pensions Awards 2020 and 2021

award for the EMPOWER Master Trust 2022

To find out more about our fund range and to view the latest market and fund manager updates please visit: http://www.irishlifecorporatebusiness.ie



⁻INVESTMENT MANAGER OF THE YEAR Irish Pensions Awards 2022 -Irish Life Corporate Business won the Irish Pension Scheme of the Year